
Year 2 Summer 1

A Journey through India.

BIG QUESTION... What is life like in India compared to life in the UK?

With its outstanding diversity of religions, languages and cultures, incredible India is, without doubt, unique and unmatched!

Year 2 are to embark on an adventure like no other as they trail the path of the magnificent Maharaja - studying life in India and comparing the town of Chembakolli to our very own Hampton Hill. But could there possibly be more in common between this southern village in India and this town in the south of England than we may think? We better pack our maps, laptops and cameras as we're about to find out! Touring the Taj Mahal is a must, we'll be making, tasting and writing recipes for delicious dishes from this vast area of Asia as well as drawing the Taj Mahal and Indian animals using our growing knowledge of symmetry! Join us as we take our unforgettable 'Journey through India'.



In this half term, you will...

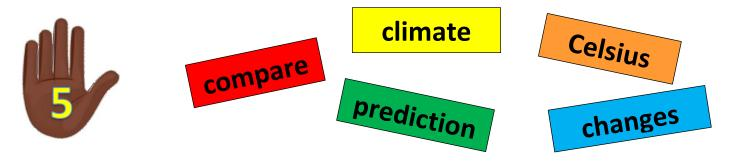
	-		
Reading	Continue guided reading sessions in a small group with peers, developing confid discussion with the support of an adult.		
	discussion with the support of an adult.		
	• Continue to build a love of reading during golden reading time, where the children can read		
	anything they like from comics, children's new or independently.	spapers, stories, non-fiction with their friends	
	Continue to read words containing common su	uffixes to a rad lina ly ras full lass etc.)	
	Read further common exception words, noting		
	sounds.	g usual correspondences between spelling and	
	Notice and explain how non-fiction books are:	structured in a different way.	
	 Continue to discuss their favourite words and phrases. 		
	Develop skills of checking that the text makes	sense to them as they read and correct	
	inaccuracies.		
	 Make inferences on what is being said and dor 	ne.	
	 Explore how words and phrases encapsulate h 	ow a character is feeling.	
Writing	• Add suffixes to root words: -ful, -less, -ly -s, -es, -ness, -ment.		
	Say a simple sentence in the: present tense an	d past tense.	
	Write a simple sentence in the; present tense in the present tense in the present tense in the present tense in the present tense.	and past tense.	
	Change a simple sentence from the: present to	ense to the past tense; or past tense to the	
	present tense.		
	Identify whether a simple sentence is in the pr	· · · · · · · · · · · · · · · · · · ·	
	Continue to use other subordinating conjunction		
	Practise using contracted forms accurately wit		
	Distinguish between homophones and near homophones.	•	
	Continue to build stamina with independent w		
	Continue to develop proofreading skills to che		
	and punctuation are accurately used. Practise		
	Create writing for a range of purposes and auc	liences, including fact writing, descriptions,	
Danth amarica	newspaper reports and stories.	on an analysis of the state of the state	
Mathematics	Our Maths learning for this half term will focus on measurement; including time and length.		
	The children will learn to:		
	Tell the time to the nearest half an hour (a'clast, / half past)	 Measure length in m 	
	(o'clock / half past)Tell the time to the nearest 15 minutes	. Compare and order langths	
		 Compare and order lengths 	
	(quarter past / quarter to)Tell the time to the nearest 5 minutes	 Problem solve with lengths 	
	Compare lengths and heights	 Describe position, movement and 	
	Compare lengths and neights	turns	
	Measure length in cms	Make patterns with shape	
	- Wedsure length in ems	- Make patterns with shape	
	We will also continue lots of practise of the fou	r operations (+ ,-, x and ÷)	
Science	Our Science learning for this half term will focus	on Animals including humans.	
	The children will learn to:		
	 Investigate how they can improve their p 	performance on the running track over time.	
	Find out and describe the basic needs of	animals, including humans for survival.	
		erformance on the running track over time.	
	 Practise checking their own pulse after exercise and observe the changes. 		
	Understand how and why humans need:	_	
	Give reasons why humans need to exercit	•	
	- Give reasons willy numans need to exerci	JC.	

In this half term, you will...

The time man term, you will		
Geography	Our Geography learning for this half term will focus on India	
	The children will learn to:	
	 Locate & label Hampton Hill and Chembakolli on a world map. Compare and contrast physical features of Hampton Hill and Chembakolli. Compare and contrast human features of Hampton Hill and Chembakolli. Compare and contrast a school day in Hampton Hill and Chembakolli. Compare & contrast weather patterns in Hampton Hill and Chembakolli. Use geographical knowledge to describe which location you would prefer to live in and why. 	
Art	Our Art learning for this half term will focus on printing.	
	 The children will learn to: Observe and draw symmetrical lines in the shape of an Indian landmark or animal Draw their design on to the printing material. Print using the printing material with their choice of colour. 	
Computing	Our Computing learning for this half term will focus on Data and Information (Pictograms).	
	 The children will learn to: Count and compare objects using tally charts. Recognise that objects can be represented by pictures. Create a pictogram. Select objects by attribute and make comparisons. Compare data and draw conclusions from a pictogram. Explain that we can present information using a computer. 	
P.S.H.E	Our PSHE learning for this half term will focus on Relationships.	
	 The children will learn to: Recognise that families come in different forms and to know why it is important to share and cooperate with our families. Understand what acceptable and unacceptable forms of physical contact are. Identify some of the things that cause conflict with my friends and to recognise how to solve them. Understand that sometimes it is good to keep a secret and sometimes it is not good to keep a secret. Recognise and appreciate people who can help me in my family my school and my community. Accept and express appreciation for the people in my special relationships. 	
Physical	Our PE learning for this half term will focus on Team Building and Striking and Fielding.	
Education	The children will learn to: Team Building Follow instructions and work with others. Co-operate and communicate in a small group to solve challenges. Create a plan with a group to solve the challenges. Communicate effectively and develop trust. Work as a group to solve problems. Work with a group to copy and create a basic map.	
	 Track a rolling ball and collect it. Develop accuracy in underarm throwing and consistency in catching when fielding a ball. Develop accuracy in overarm throwing to send a ball over a greater distance and limit a batter's score. Develop striking for distance and accuracy. 	

	 Retrieve a ball when fielding. Understand how to get a batter out. Develop decision making and understand how to score points.
Religious Education	Our RE learning for this half term will focus on Leaders. The children will learn to: Identify a variety of different leaders. Understand the responsibilities and characteristics of a leader. Name and learn key responsibilities of some religious leaders. Describe some of the day-to-day jobs of a religious leader. Generate relevant questions about leadership/authority based on what they have been told.
ALZ	The ALZ or Active Learning Zone is a separate area to the classrooms run by a dedicated member of staff. Six children from each class access the provision each session. Children are able to explore their learning in an active and practical manner and are set challenges and tasks which extend their learning and problem-solving skills. The teacher can use these opportunities to observe learning and make assessments.

TOP 5 WORDS to know by the end of this topic:



Useful websites to enhance learning:

https://kids.nationalgeographic.com/geography/countries/article/india

https://www.onceuponapicture.co.uk/

https://www.kids-world-travel-guide.com/india-for-kids.html

https://www.phonicsplay.co.uk/

https://www.mathletics.com/uk/for-schools/

https://www.ictgames.com/


https://www.scratchjr.org/

https://www.littlewandlelettersandsounds.org.uk/resources/for-parents/


(The videos here will demonstrate how we say the sounds and how we teach children to blend).


There are many more useful websites linked to other areas of our curriculum on our school website. <u>Click here to take you to the Pupil Zone</u>.


Great books you could read:


























Our focussed learning behaviour for this half term is:

