KS1 SATS and Assessment Guidance for Parents

SPRING 2023

KS1 Assessment in 2023

□Content
□Expectation

Tests that take place in the month of May: Reading Maths SPaG (optional)

□Strategies we are using in school □How you can help at home

KS1 Assessment in 2023

Statutory assessment - tests

Teacher assessment – ongoing

What will be assessed by tests?

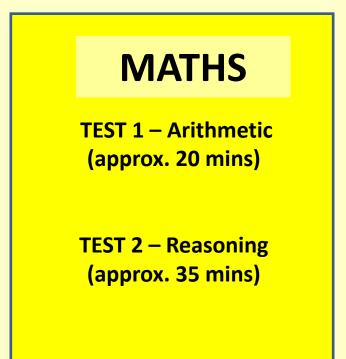
Tests for Year 2 in 2023

READING

TEST 1 – reading and answer booklet together (approx. 30 mins)

TEST 2 – more challenging separate reading booklet and reading answer booklet (approx. 40 mins)

Children sit BOTH tests




The tests will be marked internally by teachers and, in some cases, the results moderated by Local Authorities.

Access strategies

- We timetable when the tests will happen
- The tests can be taken in small groups or 1:1 if this is usual practice for your child
- There is no time limit
- We can include movement breaks
- The children don't have to complete the whole test

What will be teacher assessed?

Teacher Assessment



The overall judgement is made through teacher assessment

- * Pre-key stage, foundations for the expected standard
- * Working towards the expected standard
- * Working at the expected standard
- * Working at greater depth within the expected standard

Year 2 Teacher Assessment Fra -Reading-	meworks			
Working at the expected standard				
The pupil can:				
 read accurately most words of two or more syllables 				
 read most words containing common suffixes 				
 read most common exception words. 				
In age-appropriate books, the pupil can:				
 read most words accurately without overt sounding and blending, ar 				
to allow them to focus on their understanding rather than on decoding				
 sound out most unfamiliar words accurately, without undue hesitation 	0.			
In a book that they can already read fluently, the pupil can:	Year	2 Teacher Assessment Frameworks		
check it makes sense to them, correcting any inaccurate reading		-Writing-		
 answer questions and make some inferences 				
 explain what has happened so far in what they have read 	Working at the expected standard			
	The pupil can, after discussion			
		atives about personal experiences and those of others (real or fictional)		
		cording these simply and clearly		
		s in their writing with capital letters and full stops, and use question marks		
	correctly when required			
		mostly correctly and consistently		
		and / but) and some subordination (e.g. when / if / that / because) to joi		
	clauses	a phonomer and represent these by graphemer anolling many of these		
		phonemes and represent these by graphemes, spelling many of these phonically-plausible attempts at others		
	spell many common except			
		jits of the correct size, orientation and relationship to one another and to		
	lower-case letters	ins of the conect size, one induction and relationship to one another and to		
		ds that reflects the size of the letters		
Year 2 Teacher Assessment Frame -Mathematics- Working at the expected standard the pupil can:	works			
 read scales in divisions of ones, twos, fives and tens 				
partition any two-digit number into different combinations of tens and one	es, explaining their thinking			
verbally, in pictures or using apparatus add and subtract any 2 two-digit numbers using an efficient strategy, exp	leising their sector durate alter			
n pictures or using apparatus (e.g. 48 + 35; 72 – 17)	idining heir heinod verbaily,			
 recall all number bonds to and within 10 and use these to reason with and 	d calculate bonds to and			
within 20, recognising other associated additive relationships				
e.g. If 7 + 3 = 10, then 17 + 3 = 20; if 7 – 3 = 4, then 17 – 3 = 14; leading to if 1	4 + 3 = 17, then 3 + 14 = 17,			
17 – 14 = 3 and 17 – 3 = 14)	un stand to mark to and			
 recall multiplication and division facts for 2, 5 and 10 and use them to solv demonstrating an understanding of commutativity as necessary 	re simple problems,			
 identify ¼, 1/3, ½, 2/4, ¾, of a number or shape, and know that all parts m 	nust be equal parts of the			
whole				
since eliferant entire to make the same annount				

• use different coins to make the same amount

read the time on a clock to the nearest 15 minutes
name and describe properties of 2-D and 3-D shapes, including number of sides, vertices, edges, faces and lines of symmetry.

Reading 2023

Year 2 Teacher Assessment Frameworks -Reading-

Working at the expected standard

The pupil can:

- read accurately most words of two or more syllables
- read most words containing common suffixes
- read most common exception words.

In age-appropriate books, the pupil can:

• read most words accurately without overt sounding and blending, and sufficiently fluently

to allow them to focus on their understanding rather than on decoding individual words

sound out most unfamiliar words accurately, without undue hesitation.

In a book that they can already read fluently, the pupil can:

- · check it makes sense to them, correcting any inaccurate reading
- answer questions and make some inferences

explain what has happened so far in what they have read

Reading skills assessed

The most crucial aspects of reading at the end of Key Stage 1 are;

 Accuracy (decoding familiar and unfamiliar words correctly)

Fluency (speed and confidence)

Comprehension (drawing meaning from the text)

Sample reading test questions

On Tuesday, Molly was racing in the garden when her

mother said, "Molly, tidy up!"

But she was too busy hopping around her race track. Then Molly went for tea, and she still hadn't tidied up.

When she came back, her race track had disappeared. "Something with a lot of arms is tidying up," thought Molly.

> Children will be asked to tick correct answers, they will be expected to find and retrieve facts and sometimes explain their answers.



Reading Test 1 has combined text, questions and answers.

What was Molly doing on Tuesday?

4

Molly thought that something with many arms had been in the garden.

Why?

Her race track had been ...

Tick one.

eaten up.	dropped.
picked up.	broken.

Water in nature

Water from lakes, rivers and streams is called fresh water and, after cleaning, it can be used for drinking. Water from oceans and seas is called salt water. Drinking lots of salt water can make you very ill.

Seas

Seas are large areas of salt water that surround the land. The largest seas are called oceans. The three biggest oceans are the Atlantic, the Indian and the Pacific. The Pacific Ocean is the biggest of them all.

17

What is the main difference between seawater and fresh water?

Tick one.

dirt	salt
fish	air

What is the name of the biggest ocean?

I'm holding on to giant's ears As we stride along the street Shouting down at people, "Hey! Mind my giant's feet!" We're ducking down through doorways. We're walking over walls. I'm safe as houses way up here.


My giant never falls.



As we stride along the street

Which word means the same as stride?

Tick one.



Reading Test 2 will have a more challenging separate reading booklet and reading answer booklet.

Sea Spray Swimming Pool FREE swimming lessons for YOU

Are you aged between 5 and 10? Would you like to learn to swim or to improve your swimming skills? Then you may be interested in our fantastic offer during the school summer holidays.

Sea Spray Swimming Pool is running a super ten-day swimming course and we are making you an offer you can't refuse because two of the lessons will be completely free!



The lessons are suitable for complete beginners to advanced swimmers. The instructors are trained to teach swimming, life-saving and all water skills. Are you scared of water? Don't worry! Our trainers are experts in dealing with nervous beginners.

The lessons will run from 1st - 14th August.

To join, all you have to do is come to Sea Spray Pool for your first lesson on Monday, 1st August at 10:00am and bring:
a swimming ki • a towel • a packed lunch.
You must bring an adult with you, so speak to your parents or carers about this wonderful offer. Your swimming ability will be checked and you will be put into one of three groups:

Tadpole
Goldfish
Dolphin.


During your lessons, we ask you to keep to these 'golden' rules:

- 1. Listen to the trainers and follow their instructions at all times.
- 2. Help to keep changing rooms clean and tidy.
- 3. Do not shout or dive into the pool.

Sea Spray Pool will provide all of your equipment and the swimming instructors.

At the end of the course, there will be a gala with races and a party.

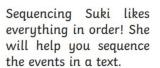
Reading Dogs'



Vocabulary Victor will help you to look at how authors and poets have chosen to use certain words and phrases.

> Inference Iggy will help you hunt for clues in a text about how someone might be feeling or why something is happening.

Rex Retriever will help you to go into a text and retrieve the facts.



000

Predicting Pip tries to see the future and she will help you work out what might happen next.





Helping at home with reading

- First and foremost, focus on developing an enjoyment and love of reading.
- Enjoy stories together reading stories to your child is equally as important as listening to your child read.
- Read little and often.
- Talk about the story before, during and afterwards discuss the plot, the characters, their feelings and actions, how it makes you feel, predict what will happen and encourage your child to have their own opinions.
- Look up definitions of words together you could use a dictionary, the Internet or an app on a phone or tablet.
- All reading is valuable it doesn't have to be just stories. Reading can involve anything from fiction and non-fiction, poetry, newspapers, magazines, football programmes, posters and TV guides.
- Visit the local library it's free!

Writing 2023

Year 2 Teacher Assessment Frameworks -Writing-

Working at the expected standard

The pupil can, after discussion with the teacher:

- write simple, coherent narratives about personal experiences and those of others (real or fictional)
- write about real events, recording these simply and clearly
- demarcate most sentences in their writing with capital letters and full stops, and use question marks correctly when required
- use present and past tense mostly correctly and consistently
- use co-ordination (e.g. or / and / but) and some subordination (e.g. when / if / that / because) to join clauses
- segment spoken words into phonemes and represent these by graphemes, spelling many of these
 words correctly and making phonically-plausible attempts at others
- spell many common exception words
- form capital letters and digits of the correct size, orientation and relationship to one another and to lower-case letters
- use spacing between words that reflects the size of the letters

Teacher Assessment Framework at end of KS1 - STA 2023

What is the 'Expected Standard' in Writing?

Meet Fired. Fred loves to Bind things. one day Fred Said to his mum I'm boud. 60 Into THE Attic! Nort into the attic. It was really darck in the attic and there were Nerry deep holds in the soor. Just then some thing caught his eye. It was some boxes ontop os each other. One was long are one was stat and the the other was took took took a silver case. Fired toot look them all down stais. & First he opened the selver which had wires in it. Soon we had opened all os sheen.

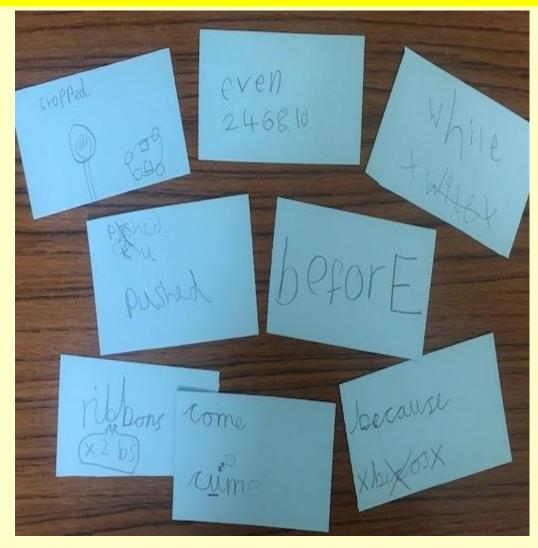
Fired put all the parts regether. it made a computer. Sudeney he It Spoked a White box white 3 pins. It was a plug Fred pluged in the plug. The computer said DELL. Whatever doies that mean? Thought Fred. He made jumpers, bread and buforr that he had finish writing the machine went boom. Fred was sad. If he went to the garange got some tools and put it back together. From that day on Fred used his machine everyday poniting his school jumper.

Testerday we went to bishops Wood to look you mini-beasters. First we had a sund. Next We went into the woods. Vicki gave us a mira It was Nerry Scarry because it was like you were writking in the stry! Then we had to give our friends to a tree After that we had a sincky pointion party Mine was discussing. Finally it was hench time! A gter lunch we were pond diping our group found a next. Last of all we sorted out animals. Finally it was home time. The trip was great! my favrite part of the day was idenating the trees.

Helping at home with writing

- Encourage opportunities for writing, such as letters to family or friends, shopping lists, notes or reminders, stories or poems.
- Write together be a good role model for writing.
- Be a spelling and punctuation detective can your child spot 'marvellous mistakes' in their writing?
- Allow your child to use a computer for word processing, which will allow for editing and correcting of errors without lots of crossing out.
- Remember that good readers become good writers! Identify good writing features when reading (e.g. vocabulary, sentence structure, punctuation).
- Show your appreciation: praise and encourage, even for small successes!
- Practise and learn to spell words make it fun!

Spelling



Maths 2023

Year 2 Teacher Assessment Frameworks

-Mathematics-

Working at the expected standard

The pupil can:

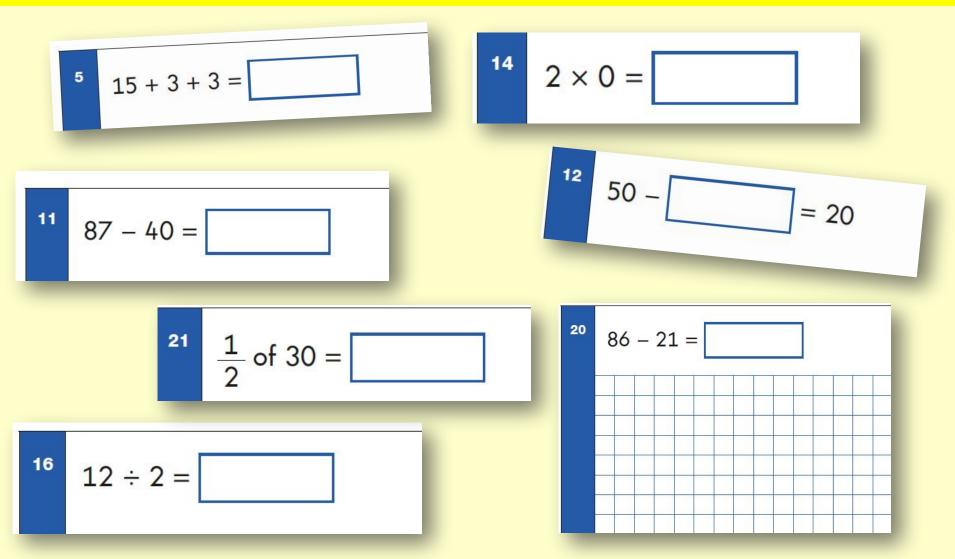
- read scales in divisions of ones, twos, fives and tens
- partition any two-digit number into different combinations of tens and ones, explaining their thinking verbally, in pictures or using apparatus
- add and subtract any 2 two-digit numbers using an efficient strategy, explaining their method verbally, in pictures or using apparatus (e.g. 48 + 35; 72 – 17)
- recall all number bonds to and within 10 and use these to reason with and calculate bonds to and within 20, recognising other associated additive relationships

(e.g. If 7 + 3 = 10, then 17 + 3 = 20; if 7 - 3 = 4, then 17 - 3 = 14; leading to if 14 + 3 = 17, then 3 + 14 = 17, 17 - 14 = 3 and 17 - 3 = 14)

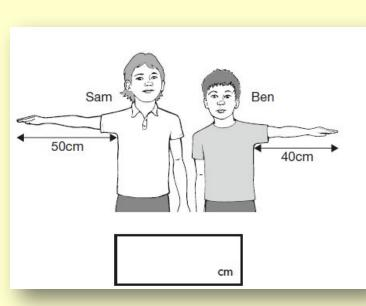
- recall multiplication and division facts for 2, 5 and 10 and use them to solve simple problems, demonstrating an understanding of commutativity as necessary
- identify ¼, 1/3, ½, 2/4, ¾, of a number or shape, and know that all parts must be equal parts of the whole
- use different coins to make the same amount
- read the time on a clock to the nearest 15 minutes
- name and describe properties of 2-D and 3-D shapes, including number of sides, vertices, edges, faces and lines of symmetry.

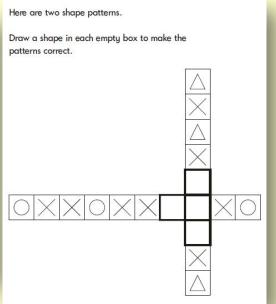
Teacher Assessment Framework at end of KS1 - STA 2023

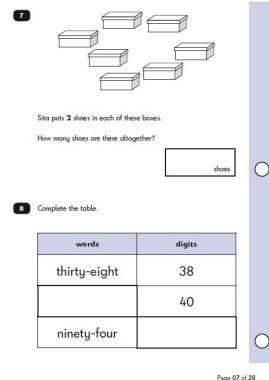
Sample Maths test questions-Arithmetic



Sample Maths test questions-Reasoning

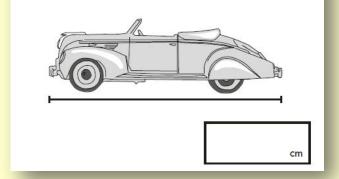




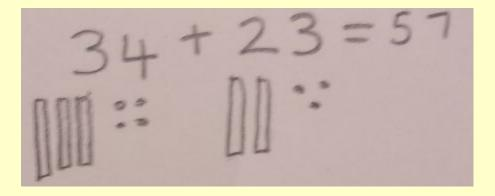


Some questions are read by the teacher. Look at the picture of Sam and Ben in question 5.

Sam's arm is fifty centimetres long. Ben's arm is forty centimetres long. How much longer is Sam's arm than Ben's arm? Write your answer in the box. Use a ruler to measure the length of the toy car.



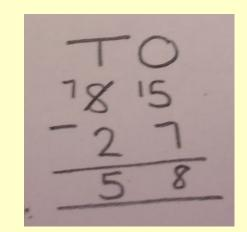
Addition – through partitioning (drawing the tens and ones)




Column Addition

Subtraction – partitioning (drawing the tens and ones and then crossing out the amount you are taking away)

Column Subtraction

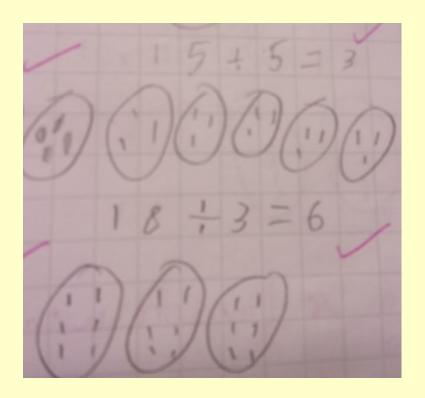


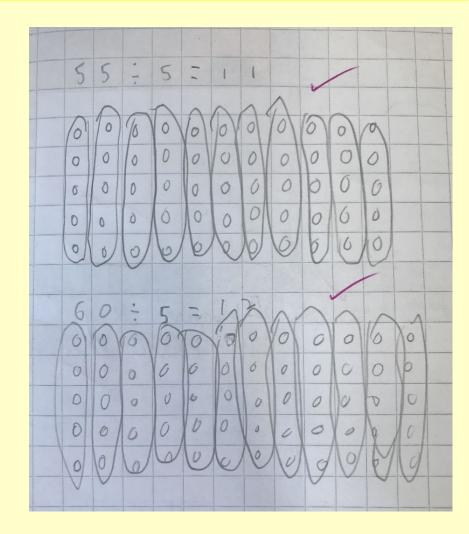
Multiplication – repeated addition/arrays and grouping



Division:

Sharing Grouping (using arrays) How many groups of 5 in 55?





Maths Grid

0+0	1+0	2+0	3+0	4+0	5+0	6+0	7+0	8+0	9+0	10+0
0+1	1+1	2+1	3+1	4+1	5+1	6+1	7+1	8+1	9+1	10+1
0+2	1+2	2+2	3+2	4+2	5+2	6+2	7+2	8+2	9+2	10+2
0+3	1+3	2+3	3+3	4+3	5+3	6+3	7+3	8+3	9+3	10+3
0+4	1+4	2+4	3+4	4+4	5+4	6+4	7+4	8+4	9+4	10+4
0+5	1+5	2+5	3+5	4+5	5+5	6+5	7+5	8+5	9+5	10+5
0+6	1+6	2+6	3+6	4+6	5+6	6+6	7+6	8+6	9+6	10+6
0+7	1+7	2+7	3+7	4+7	5+7	6+7	7+7	8+7	9+7	10+7
0+8	1+8	2+8	3+8	4+8	5+8	6+8	7+8	8+8	9+8	10+8
0+9	1+9	2+9	3+9	4+9	5+9	6+9	7+9	8+9	9+9	10+9
0+10	1+10	2+10	3+10	4+10	5+10	6+10	7+10	8+10	9+10	10+10

0-0	1-0	2-0	3-0	4-0	5-0	6-0	7-0	8-0	9-0	10-0
1-1	2-1	3-1	4-1	5-1	6-1	7-1	8-1	9-1	10-1	11-1
2-2	3-2	4-2	5-2	6-2	7-2	8-2	9-2	10-2	11-2	12-2
3-3	4-3	5-3	6-3	7-3	8-3	9-3	10-3	11-3	12-3	13-3
4-4	5-4	6-4	7-4	8-4	9-4	10-4	11-4	12-4	13-4	14-4
5-5	6-5	7-5	8-5	9-5	10-5	11-5	12-5	13-5	14-5	15-5
6-6	7-6	8-6	9-6	10-6	11-6	12-6	13-6	14-6	15-6	16-6
7-7	8-7	9-7	10-7	11-7	12-7	13-7	14-7	15-7	16-7	17-7
8-8	9-8	10-8	11-8	12-8	13-8	14-8	15-8	16-8	17-8	18-8
9-9	10-9	11-9	12-9	13-9	14-9	15-9	16-9	17-9	18-9	19-9
10-10	11-10	12-10	13-10	14-10	15-10	16-10	17-10	18-10	19-10	20-10

Helping at home with Maths

- Play times tables games.
- Play mental maths games including counting in 2s, 5s and 10s forwards and backwards.
- Encourage opportunities for telling the time.
- Encourage opportunities for counting coins and money e.g. finding amounts or calculating change when shopping.
- Look for examples of 2D and 3D shapes around the home.
- Identify, weigh or measure quantities and amounts in the kitchen or in recipes.
- Play games involving numbers or logic, such as dominoes, card games, draughts or chess.
- Give your child mathematical problems (using the 4 operations) in words e.g. Suzie had 20 stickers. She shared them equally between 5 children. How many stickers did each child get? Support them in solving these problems using the methods discussed earlier (we'll also send these out to you after Parent Consultations).
- Mathletics!

Science 2023

For Science pupils will be grouped into 2 categories.

Working at the expected standard,

or a category for those pupils who do not meet the standard. Year 2 Teacher Assessment Frameworks -Science-

Working at the expected standard

Working scientifically

The pupil can, using appropriate scientific language from the national curriculum:

- ask their own questions about what they notice
- use different types of scientific enquiry to gather and record data, using simple equipment where
 appropriate, to answer questions:
 - * observing changes over time
 - noticing patterns
 - * grouping and classifying things
 - carrying out simple comparative tests
 - * finding things out using secondary sources of information
- · communicate their ideas, what they do and what they find out in a variety of ways.

Science content

The pupil can:

 name and locate parts of the human body, including those related to the senses [Year 1], and describe the importance of exercise, a balanced diet and hygiene for humans [Year 2]

- describe the basic needs of animals for survival and the main changes as young animals, including humans, grow into adults [Year 2]
- describe the basic needs of plants for survival and the impact of changing these and the main changes as seeds and bulbs grow into mature plants [Year 2]
- identify whether things are alive, dead or have never lived [Year 2]
- describe and compare the observable features of animals from a range of groups [Year 1]
- group animals according to what they eat [Year 1], describe how animals get their food from other animals and/or from plants, and use simple food chains to describe these relationships [Year 2]
- describe seasonal changes [Year 1]
- name different plants and animals and describe how they are suited to different habitats [Year 2]

 distinguish objects from materials, describe their properties, identify and group everyday materials [Year 1] and compare their suitability for different uses [Year 2].

Teacher Assessment Framework at end of KS1 – STA 2023

How are we preparing?

A recap of how we are preparing and supporting your child/children within school;

- Teaching the more challenging learning objectives set out in the National Curriculum
- Continuous Assessment
- Maths reasoning lessons and tasks
- Focused SPaG (Spelling, Punctuation & Grammar) through good quality texts
- Guided and Independent Reading
- Practising previous SATS papers
- Teaching 'test techniques' and vocabulary (eg 'insert')
- Target setting through feedback marking
- Keeping up to date with information provided by the DfE

Helping at home

- Try not to put too much pressure on your child
- Support with individual targets that will be discussed during Parent Consultations
- Read regularly and discuss a variety of texts not just listening to your child read but having conversations about the text (the plot, the characters, their opinion on it).
- Big Cat Collins and Mathletics.
- Practise spelling the common exception words (found at the front of reading diaries)
- Short bursts of mental maths, times tables and problem solving

We recommend

Early nights and lots of sleep Good attendance Good punctuality A good breakfast Lots of praise and encouragement!

Reporting assessment results

Children develop at different times and in individual ways, but at the end of Year 2 the DfE guidelines for English and Maths are as follows:-

Children not meeting the WORKING TOWARDS 'Nationally Expected Standard' category for a pupil at the end of Year 2 (Pre-Key Stage)

WORKING TOWARDS the 'Nationally Expected Standard' for a pupil at the end of Year 2

WORKING AT the 'Nationally Expected Standard' for a pupil at the end of Year 2

WORKING AT GREATER DEPTH *within* the 'Nationally Expected Standard' for a pupil at the end of Year 2

For Science pupils will be grouped into 2 categories - Working at the expected standard, or a category for those pupils who do not meet the standard.

Feedback from Year 2 parents

'My child was unaware that the SATs had even happened and didn't mention them at all.'

'Thank you for making the end of year assessments stress free for the children.'

'My child talked about a maths quiz but otherwise did not mention any testing.'



There is a small 'practice' part of the reading paper that will be read together with the children
and from then on, they can not be supported, but we encourage them to keep going and do their best. In the maths papers, we can read most parts of the questions to children if they ask for help but are unable to explain what words or symbols mean.
For Reading and Maths, there are 2 papers. All children who sit the first paper will also be given the opportunity to sit the second.
No, as long as it is a suitable method which results in an accurate answer.
We will be guided by the children and do not want to overload them. We have the month of May to complete the papers so we will spread them out and ensure the children are operating at their best. Children will not be expected to take papers 'back to back' or to sit for long periods of time without breaks.
For the maths papers, we will tell all children to ask for help if needed, before the start of each paper.
Schools/the Government use children's performance in the Year 2 assessments to set them targets for the end of Year 6. The Government then use this to track progress and the school(s) is/are held accountable for this.
When children sit the assessments we should have covered the whole of the Year 2 curriculum, giving them the skills or subject knowledge needed to answer the questions.

Thank you so much for joining us this evening. Any Questions?

