

Welcome Year 1 Families Information Meeting

Camilla Harvey-Jones Heatherleigh Hayman Linda Holloway and Colin Cameron

Punctuality

- 5,111
- Learning begins in school from 8:55am
 - Gates close at **9:00am** and children must then come through the front entrance to ensure they are in class A.S.A.P.

<u>Absence</u>

- It is essential that your child is in school whenever possible
- If there is a reason your child is unable to be in school, please contact the school office before the day begins to inform them that they will be absent, giving a clear reason for this

School Uniform

www.schooldaysllp.co.uk

Jewellery











Full

Uniform

P.E. Days






Book Bags/Smart Sacks



- Bring Book Bags to school DAILY
- Book Bags are now kept in their Smart Sacks for ease of access throughout the day
- Reading Diaries should be transported in Book Bags daily



 We will be inviting families to a morning session soon to show you what our phonics lessons look like to help you best support your child at home

Phonics




Phonics sessions typically include:

- Shuffle Time Saying Speedy Sounds
- Reading words containing previously learnt and new graphemes – Digraphs and Trigraphs
- Blend in your head
- Reading TRICKY words (Tricky words containing spelling patterns that are rarely found in other words or do not usually make the sound they do in the tricky word e.g. said in this word the digraph 'ai' makes the /e/ sound which is uncommon in other English spellings.)
- Oral blending of sound to read words
- Reading full sentences (including tricky words)
- Spelling full words

row	the d	code	grapł	ıeme	chart	2					P	hase	2, 3 0	and
S SS C Se Ce St SC	ê t tt	Р Р РР	n nn kn gn	n m mm mb	ଟ d dd	g 9 99	e c k ck cc ch	r r wr	÷k h	b bb	f f ff ph	t I Ile al	j g dge ge	¥ v vv ve
w wh	X	9 y	-Z Z Z S Se Ze	ଟ୍ଲ ୍ୟ qu	ch tch ture	sh ch ti ssi si ci	th th	ng ng	n k nk	a	e ea	k l y	0 0 0	й ц о-е ой
ai ay a-e eigh aigh ey ea	ee ea e-e ie y ey	igh ie i i-e y	o o e o e o o e o w	ue u-e ew ou ui	yoo ue u u-e ew	oc u' oul	ar a' al	or aw au au au au a a or al oar ore	wr er ir or	ow ou	oi oy	ear ere eer	air are ere ear	zh su si

 Children in Year 1 will be taught all these graphemes by the end of the year!!!!

(This is why we need them in school at the beginning of the day.)



Phase 5 Pronunciation Guide

Phonic Screening Check

The threshold mark of the check was 32 words out of 40 (both real and nonsense words).





Reading at Home

- Your child will receive a familiar Reading Book that they will be encouraged to read DAILY.
- Books will be changed at school on a
 MONDAY
- Please comment on your child's reading in their reading diaries
- Reading Diaries will be commented in by an adult at school during the week
- If your child is reluctant to read at home you could try...

Reading at Home

- Read to them... (make it funny... read in an accent or read quietly/loudly)
- Read a page each or read up until the time your child nudges you so they can take over
- Encourage them to read to a sibling or a pet
- Read a story/text of their choosing first

Whatever works, we need to encourage READING for PLEASURE and for reading to be a positive and purposeful process.

Weekly Spellings

theirwouldagainpeopleshouldwhofrierohourwholeworohhousewhereonoyourhousetwolauMrmousetwolauMrswaterschoolbeiMswantcallerentbu	rk mov ce impr igh pare cause shor	rove ents	<mark>er, Write, C</mark> i	ieck 🧙
ask any thought be could many thought be	00 0			ES Q
	Look, Say, Cover	Write and Check	Write and Check	Write and Check

Look, Say, Cover	Write and Check	Write and Check	Write and Check
l			

Behaviour



We are kind and helpful.

We listen.

We are honest.

We work hard

We look after property.







Zones of Regulation



Mathletics

- Your child will soon get their
 'Mathletics' login (stuck in the front of their reading records) Mathletics helps develop
 children's mathematical fluency
 and encourages pre-learning and
 revision of prior learnt concepts
- Mathletics effort is rewarded in our Friday Celebration Assemblies
- Collect 5 bronze certificates and you will be awarded a silver certificate.
- Collect 4 silvers for a gold certificate.
- You can only earn one certificate per week, so be sure to use Mathletics regularly!



Key Instant Recall Facts

	Carlisle Infant Key Instant Recall Facts
	School Recall Facto
	fedr 1 - Autumen a
	I know number bonds for each number to 6.
	By the and states
	The end of this half term, children should know the sin
	By the end of this half term, children should know the following facts. The aim is for them to recall these facts instantly.
	0 + 1= 1 0 + 4 - 4
	1 + 0 - 1 A Key Vocabular
	1 + 5 = 6 what is 3 add 2?
1	0+2=2 $3+1=4$ $2+2$ What is 5 take area 22
	1 + 1 = 2 $4 + 0 = 4$ What is 1 less than 42
S	2 + 0 = 2 5 + 1 - 4 What are the whole?
	0+5=5 6+0=6
	Key Terre
	2 2 4 3 = 5 Prove using whole/part model
	2 3 + 2 = 5 whole
	1 1 1 5
	5 + 0 = 5
	2 1
	They should be able to answer these questions in any order, including missing number questions e.g. $3 + O = 5$ or $4 - O = 2$.
	e.g. $3 + O = 5$ or $4 - O = 2$.
	study number questions
	Top Tips
	The second to
	KIRFs while walking to school or during a and often. Use time wisely, Can you press
	KIRFs while walking to school or during a car journey? You don't need to practise these once: perhaps you could have a fact of the day. If you would like more ideas places as a loss of the day.
	UPUSP COOL +
*	Use practical manual ACTIVITY ideas
n *	nore. Can they predict how many they will have now? Make a poster- We use Numicon at will have now?
bi	it. V/Numicentric
*	Make a poster- We use Numicon at school. You can find pictures of the Numicon shapes here: Play games- You can play number bond point and poster showing the different wave of multi-
ht	Pull'S online of
ho	w many questions you can answer in just one minute.
	(and then see

Snacks at School

School Fruit and Vegetable Scheme





- Children are provided with at least one piece of fruit or salad vegetable daily as a snack
- Unless there is a dietary requirement (discussed with teacher/Miss Goddard) children should not be bringing in their own snacks
 - Milk now must be ordered and paid for



- All children are entitled to a free school meal each day
- You are also welcome to offer your child a packed lunch
- Please help us to maximise your child's learning time (and save us from having to go through a second 'lunch choices' register) by ordering and confirming your child's meal choices using your ARBOR account. Thank you.






Communication

- We recognise how vital communication between home and school is and we want to build effective and supportive relationships with our families at Carlisle.
- We will collect children from the playground in the mornings and deliver them to the playground for pick up in the afternoons – the mornings can be tricky to have lengthy conversations as this impacts on children learning at the beginning of the day – after school chats are best or send an email to <u>info@carlisle.richmond.sch.uk</u> and we can call you, arrange a meeting or reply to your email ASAP!
- Please avoid sharing any concerns in front of your child

 Transition into Year 1 is quite an adjustment but we all
 want your child(ren) to feel positively about change!

Independence





- For your child to thrive in Year 1 and beyond, we need to encourage them to be more and more independent
- Practising listening to and following 2 Step instructions will also help with developing greater independence

Show and Tell



- Topic related
- Something achieved
- Speaking and Listening opportunity
- No toys/personal items in school please

